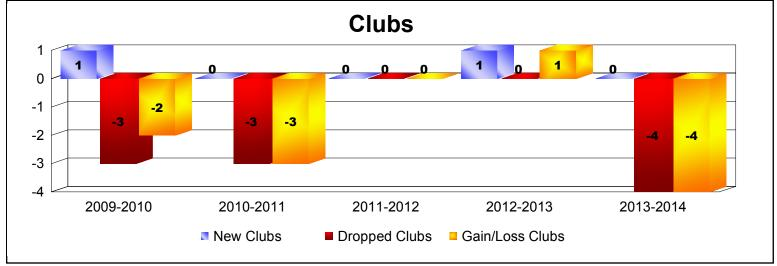
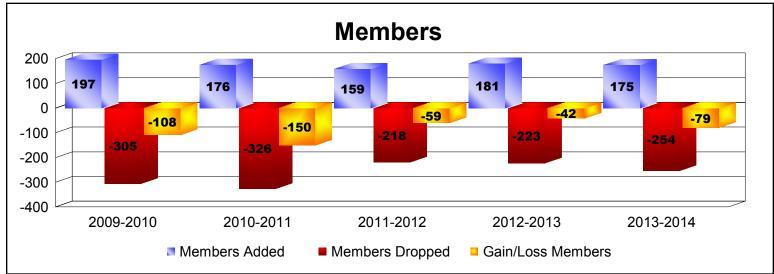
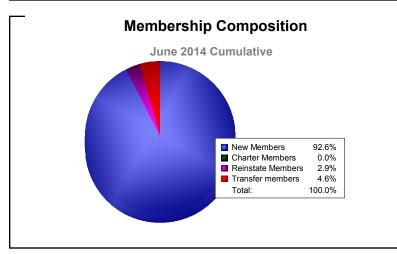
District 1 A

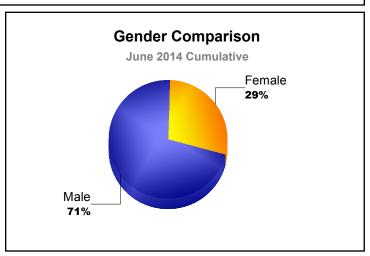
As of June 2014 Cumulative

Year	New Clubs	Dropped Clubs	Gain/ Loss Clubs	New Members	Charter Members	Reinstate Members	Transfer Members	Total Member Added	Total Members Dropped	Gain/ Loss Members
2009-2010	1	-3	-2	123	43	11	20	197	-305	-108
2010-2011	0	-3	-3	150	0	21	5	176	-326	-150
2011-2012	0	0	0	135	0	23	1	159	-218	-59
2012-2013	1	0	1	138	33	6	4	181	-223	-42
2013-2014	0	-4	-4	162	0	5	8	175	-254	-79
Average	0	-2	-2	142	15	13	8	178	-265	-88









MBR0065 Page 1 of 1 9/2/2014 12:28:08PM